
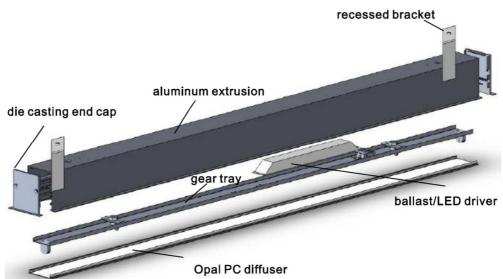
# **L21** (linear lighting fixture, recessed, with trim and trimless)





#### **Features**

simple design, comfortable performance

#### **Finishing**

Anodizing, silver gray, white, black, etc., according to customers' color specimen.

#### **Applications**

Commercial / Retail / Shops/Office/others


#### **Accessories**

End caps (aluminum die-casting), mounting kits, blank parts, straight connector, L, T & + shape connectors

#### Other specs

- \*IP20 rated \*Products could be sold as materials non-assembled
- \*Linear system lengths @ any customers' demand, with either shadow-free solution or blank parts

#### **Connections**



### Warranty

2 years for fixtures excluding light source and gears

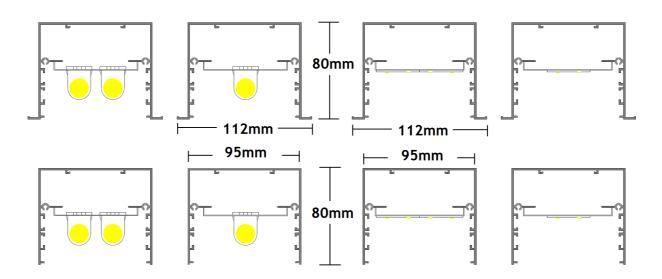











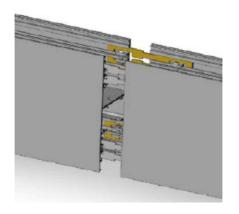


#### **Connection:**

## 90 degree connection:



## straight connection:



#### **Specs for LED:** (take recessed with trim for example)

(CRI: 80 above, optional color temperatures: 3000k/4000k/5000k/6000k)

Size (mm)	system wa	attage (w)	system lumen output (lm)
612*(95/11	2)*80	11.60w	812lm @ constant driving current 350mA
612*(95/11	2)*80	23.20w	1624lm @ constant driving current 350mA
912*(95/11	2)*80	17.40w	1218lm @ constant driving current 350mA
912*(95/11	2)*80	34.80w	2436lm @ constant driving current 350mA
1212*(95/11	2)*80	23.20w	1624lm @ constant driving current 350mA
1212*(95/11	2)*80	46.40w	3248lm @ constant driving current 350mA
1512*(95/11	2)*80	29.00w	2030lm @ constant driving current 350mA
1512*(95/11	2)*80	58.00w	4060lm @ constant driving current 350mA


#### **Specs for T5 tubes:** (take recessed with trim for example)

Size (mm)	system v	wattage (w)	remark
612*(95/112	2)*80	1*14w/2*14w	T5 version
912*(95/112	2)*80	1*21w/2*21w	T5 version
1212*(95/112	2)*80	1*28w/2*28w	T5 version
1512*(95/112	2)*80	1*35w/2*35w	T5 version

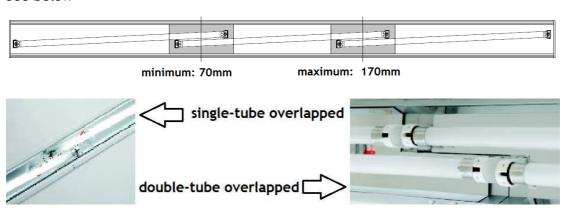
#### Cutout sizes @ the ceiling

	Recessed w	rith trim	Recessed TRIMLESS		
F	itting sizes(mm)	cutout hole size(mm)	Fitting sizes (mm)	cutout hole size (mm)	
	612*(95/112)*80	602*100	600*95*80	600*95	
	912*(95/112)*80	902*100	900*95*80	900*95	
1	212*(95/112)*80	1202*100	1200*95*80	1200*95	
1	512*(95/112)*80	1502*100	1500*95*80	1500*95	

### Optional diffusers for T5 tubes version:



How to achieve the shadow-free solution by adoption of T5 tubes? T5 tubes overlapped at reasonable distance. See below



Please contact us, in case you need customize other linear lighting fixtures